PARTIES: QoS-Aware Resource Partitioning for Multiple Interactive Services

Shuang Chen Cornell University sc2682@cornell.edu Christina Delimitrou Cornell University delimitrou@cornell.edu José F. Martínez Cornell University martinez@cornell.edu

Abstract

Multi-tenancy in modern datacenters is currently limited to a single latency-critical, interactive service, running alongside one or more low-priority, best-effort jobs. This limits the efficiency gains from multi-tenancy, especially as an increasing number of cloud applications are shifting from batch jobs to services with strict latency requirements.

We present PARTIES, a QoS-aware resource manager that enables an arbitrary number of interactive, latency-critical services to share a physical node without QoS violations. PARTIES leverages a set of hardware and software resource partitioning mechanisms to adjust allocations dynamically at runtime, in a way that meets the QoS requirements of each co-scheduled workload, and maximizes throughput for the machine. We evaluate PARTIES on state-of-the-art server platforms across a set of diverse interactive services. Our results show that PARTIES improves throughput under QoS by 61% on average, compared to existing resource managers, and that the rate of improvement increases with the number of co-scheduled applications per physical host.

CCS Concepts • Computer systems organization \rightarrow Cloud computing; Real-time system architecture.

Keywords Cloud computing; datacenters, quality of service, resource management, resource partitioning, isolation, interference

ACM Reference Format:

Shuang Chen, Christina Delimitrou, and José F. Martínez. 2019. PARTIES: QoS-Aware Resource Partitioning for Multiple Interactive Services. In 2019 Architectural Support for Programming Languages and Operating Systems (ASPLOS '19), April 13–17, 2019, Providence, RI, USA. ACM, New York, NY, USA, 14 pages. https://doi.org/10. 1145/3297858.3304005

ASPLOS '19, April 13–17, 2019, Providence, RI, USA © 2019 Association for Computing Machinery. ACM ISBN 978-1-4503-6240-5/19/04...\$15.00 https://doi.org/10.1145/3297858.3304005

1 Introduction

Cloud computing has become ubiquitous by offering *resource flexibility* and *cost efficiency* [9, 11, 31]. Resource flexibility is achieved as users elastically scale their resources on demand. Cost efficiency is achieved through multi-tenancy, i.e., by scheduling jobs from multiple users on the same physical host to increase utilization. Unfortunately, multi-tenancy often comes at a performance penalty, as co-scheduled applications contend for shared resources, leading to interference and performance unpredictability. Interference is particularly destructive for interactive, latency-critical (LC) services, which must meet strict quality of service (QoS) guarantees.

Prior work has tackled interference in three ways. The first approach is to simply disallow interactive services from sharing resources with other applications to avoid interference [42, 43, 51, 53]. This preserves the QoS of the LC applications, but lowers the resource efficiency of the system. The second approach is to avoid co-scheduling applications that are likely to interfere with each other [19-22, 24, 44]. This improves utilization, although it limits the options of applications that can be co-scheduled. The third approach focuses on eliminating interference altogether, by partitioning resources among co-scheduled services, using OS- and hardware-level isolation techniques [23, 35, 36, 42, 43, 49]. This approach protects QoS for the LC service, and allows best-effort (BE) workloads to benefit from unused resources. Unfortunately, this approach is currently limited to at most one interactive service per physical host, co-scheduled with one or more BE jobs. Alternatively, if multiple interactive applications are co-scheduled on a physical host, their load is dialed down considerably, leading to underutilization [61].

Cloud applications are progressively shifting from batch to low-latency services. For example, traditionally throughputbound applications, like big data and graph analytics, are now moving to in-memory computation, with frameworks like Spark [60] and X-Stream [48], which brings task execution latencies to a few milliseconds or seconds. Furthermore, cloud applications are undergoing a major redesign from large, monolithic services that encompass the entire application functionality in a single binary, to hundreds or thousands of loosely-coupled *microservices* [28–30, 52]. While the end-to-end latency of a large-scale service remains in the granularity of several milliseconds or seconds, each microservice must meet much tighter latency constraints, often

Permission to make digital or hard copies of all or part of this work for personal or classroom use is granted without fee provided that copies are not made or distributed for profit or commercial advantage and that copies bear this notice and the full citation on the first page. Copyrights for components of this work owned by others than ACM must be honored. Abstracting with credit is permitted. To copy otherwise, or republish, to post on servers or to redistribute to lists, requires prior specific permission and/or a fee. Request permissions from permissions@acm.org.

in the order of a few hundreds of microseconds. Additionally, each microservice resides in a small, mostly stateless container, which means that many containers need to be scheduled on one physical host to maximize utilization. Consequently, techniques that only allow one high-priority LC service per machine are not general enough to manage these new application scenarios.

In this paper, we present PARTIES (PARTitioning for multiple InteractivE Services), a cloud runtime system that allows two or more LC services to meet their QoS constraints while sharing a highly-utilized physical host. PARTIES leverages an online monitoring framework that operates at the granularity of a few hundred milliseconds, to quickly detect QoS violations. Upon detection, the runtime boosts the allocation of one or more resources for the LC service whose latency suffers the most. PARTIES assumes no a priori knowledge of incoming applications, making it applicable in settings like public clouds where user-submitted applications are not known in advance. PARTIES uses both OS- and hardwarelevel partitioning mechanisms available in modern platforms, including containers, thread pinning, cache partitioning, frequency scaling, memory capacity partitioning, and disk and network bandwidth partitioning to satisfy the instantaneous resource needs of each co-scheduled interactive service.

Finding the optimal resource allocation for each LC service over time requires exhaustive allocation exploration, which quickly becomes intractable. Instead, PARTIES ensures fast convergence by exploiting the observation that certain resources are fungible, i.e., can be traded off with each other, to only explore a few allocations before arriving to a satisfactory decision. PARTIES is dynamic, adjusting its decisions to fluctuating load, without the need for resource overprovisioning. Once all services meet their QoS targets, PARTIES additionally optimizes for server utility by progressively reclaiming excess resources from each LC application, which can potentially be allocated to BE jobs.

We first characterize the sensitivity of six popular and diverse, open-source LC services to different resource allocations, and to interference in shared resources, and show that resource isolation is both essential and effective at reducing contention. We then introduce the concept of resource fungi*bility*, i.e., the fact that resources can be traded for each other to arrive to equivalent application performance. Fungibility improves the controller's flexibility and convergence speed. We evaluate PARTIES on a high-end server platform across a diverse mix of LC services and input loads. We compare PARTIES to Heracles, a controller designed for a single LC service and multiple BE jobs, and show that PARTIES operates the server at near-capacity, and achieves up to 61% higher aggregate throughput, while meeting the QoS target of each LC service. PARTIES allows an arbitrary number of LC jobs to be co-scheduled, increasing the cluster manager's flexibility, and making it applicable for scenarios where large numbers of microservices share hardware resources.

| Table 1. I lationin Specification | | |
|-----------------------------------|--------------------------------------|--|
| Model | Intel Xeon E5-2699 v4 | |
| OS | Ubuntu 16.04 (kernel 4.14) | |
| Virtualization Technology | LXC (Linux containers) 2.0.7 | |
| Sockets | 2 | |
| Cores/Socket | 22 | |
| Threads/Core | 2 | |
| Base/Max Turbo Frequency | 2.2GHz / 3.6GHz | |
| Default Frequency Driver | ACPI with the "performance" governor | |
| L1 Inst/Data Cache | 32 / 32 KB | |
| L2 Cache | 256KB | |
| L3 (Last-Level) Cache | 55 MB, 20 ways | |
| Memory | 16GBx8, 2400MHz DDR4 | |
| Disk | 1TB, 7200RPM HDD | |
| Network Bandwidth | 10Gbps | |

Table 1. Platform Specification

2 Related Work

Improving the resource efficiency of multicore systems through application colocation has been a very active research field over the past few years [12, 25, 34, 56]. These approaches typically account for resource contention, although they are geared towards batch applications, and optimize for longterm goals (e.g., throughput or fairness). As such, they are not directly applicable to interactive services that must meet short-term tail latency constraints.

Past work on improving resource efficiency in datacenters falls into two categories. First, there are cluster schedulers that infer the expected interference of a given application colocation [13, 18, 20–22, 24, 33, 45, 58, 59, 61, 62], and either adjust allocations at runtime, or completely disallow resource sharing when the predicted latency violates QoS. While this approach protects the QoS of LC services, it is overly conservative, and limits the set of applications that can share a physical node. The second approach proposes finegrained resource partitioning mechanisms that altogether eliminate interference [35, 36, 43, 49, 55, 57]. These techniques achieve more aggressive resource sharing, but either require microarchitectural changes, which are not readily available in production systems, or target batch applications.

The most relevant work to PARTIES is *Heracles* [43], a multi-resource controller that leverages a set of hardware and software isolation mechanisms to improve server utilization by colocating a single interactive service with one or more BE workloads. Both PARTIES and *Heracles* rely on resource partitioning to guarantee cross-application isolation, with PARTIES additionally supporting memory capacity and disk bandwidth isolation. However, while *Heracles* is designed to manage a single LC application, PARTIES provides a general scheduling framework that manages an arbitrary number of co-scheduled interactive services. We provide a detailed comparison of the two schemes in Section 5.

3 Characterization

To quantify the impact of resource interference and allocation, we study six popular, open-source LC services. Table 1 shows the specs of our experimental platform. 8 physical cores are exclusively allocated to network interrupts (IRQ cores) per socket. This is the minimum core count needed

Table 2. Latency-Critical Applications

| Application | Memcached | Xapian | NGINX | Moses | MongoDB | Sphinx |
|--------------------------|-----------------|-------------|-------------|-----------------------|---------------------|--------------------|
| Domain | Key-value store | Web search | Web server | Real-time translation | Persistent database | Speech recognition |
| Target QoS | 600us | 5ms | 10ms | 15ms | 300ms | 2.5s |
| Max Load under QoS | 1,280,000 | 8,000 | 560,000 | 2,800 | 240 | 14 |
| IPC | 0.74 | 1.16 | 0.67 | 0.74 | 0.40 | 0.79 |
| User / Sys / IO CPU% | 13 / 78 / 0 | 42 / 23 / 0 | 20 / 50 / 0 | 50 / 14 / 0 | 0.3 / 0.2 / 57 | 85 / 0.6 / 0 |
| Instr Cache MPKI | 23.25 | 2.34 | 27.18 | 6.25 | 33.07 | 7.32 |
| LLC MPKI | 0.55 | 0.03 | 0.06 | 10.48 | 0.01 | 6.28 |
| Memory Capacity (GB) | 9.3 | 0.02 | 1.9 | 2.5 | 18 | 1.4 |
| Memory Bandwidth (GB/s) | 0.6 | 0.01 | 0.6 | 26 | 0.03 | 3.1 |
| Disk Bandwidth (MB/s) | 0 | 0 | 0 | 0 | 5.1 | 0 |
| Network Bandwidth (Gbps) | 3.0 | 0.07 | 6.2 | 0.001 | 0.01 | 0.001 |

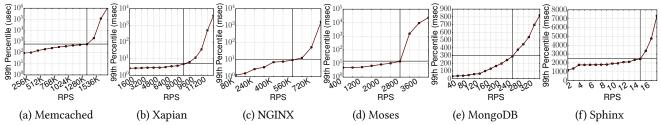


Figure 1. Tail latency with increasing input load (RPS). The vertical lines show the knee of each curve, which is hereafter referred to as *max load*. The horizontal lines show the latency at *max load*, which is used to determine the QoS targets of each application (detailed numbers can be found in Table 2).

to handle network interrupts across the server socket when operating at max load. Allowing LC threads to share cores with IRQ cores leads to both lower throughput and higher latency [16]. 8GB of memory is exclusively allocated to the OS. Each application is instantiated in a separate container. Finally, we enable hyperthreading and Turbo boosting.

3.1 Latency-critical applications

We characterize six open-source interactive applications:

- Memcached [27] is a high-performance memory object caching system. Such in-memory key-value stores have become a critical tier in cloud services that optimize for low latency [39–41]. We use Memcached 1.4.36 compiled from source [1], and configure its dataset to hold 32 million items, each with a 30B key and a 200B value.
- Xapian [6] is a web search engine included in the Tailbench suite [37]. We follow Tailbench's setup to configure Xapian to represent a leaf node in a distributed web search service. The node's indexes are built from a snapshot of the English version of Wikipedia.
- NGINX [3] is a high-performance HTTP server, currently responsible for over 41% of live websites (circa Jan 2019 [4]). We use NGINX 1.12.0 compiled from source, and set it up as a front-end serving static files. The input dataset consists of one million html files of 1KB each.
- **Moses** [38] implements a statistical machine translation (SMT) system, a vital component of online translation systems and intelligent personal assistants (IPA), and is configured as outlined in Tailbench [37].
- MongoDB [2] is one of the most popular NoSQL database systems, and is widely used in industry for back-end

data storage [26]. We use MongoDB 3.2.16 compiled from source, and compose a dataset with one billion records, each with 10 fields and 100B per field.

• **Sphinx** [54] is a speech recognition system with acoustic, phonetic, and language models, configured as in [37].

To quantify the maximum input load the server can sustain and how latency reacts to increasing load, we start from low request-per-second (RPS) and gradually inject higher request rates, until the application starts dropping requests on the server side. Figure 1 shows the relationship between tail latency and RPS. All applications experience a rapid increase in tail latency after exceeding a load threshold, typically between 60% and 80% of their maximum RPS. We therefore set the QoS target of each application as the 99th percentile latency of the knee, as marked in Figure 1. We denote the RPS at the knee in each case as *max load*, which is the maximum throughput the machine can sustain while meeting QoS.

Table 2 reports the QoS target in terms of 99th percentile (tail) latency, max load (maximum RPS achieved under the QoS target), and various microarchitectural characteristics for each application at max load. The six applications have a diverse set of characteristics: their QoS targets range from microseconds to seconds; they involve different amounts of user-space, kernel-space, and I/O processing; their instruction and data footprints vary widely; and they vary in their memory, disk, and network bandwidth demands. This ensures a high coverage of the design space of cloud services.

3.2 Testing strategy

We use open-loop workload generators as clients for all applications to ensure that latency measurements at high loads

| Shared Resource | Method of Generating Interference | Isolation Mechanism | Software/Hardware Isolation Tool |
|----------------------------------|---|------------------------|---|
| Hyper- thread | 8 compute-intensive microbenchmarks are colocated on the same hyperthreads as LC applications. | Core | Linux's cpuset cgroups is used to allocate specific core |
| CPU | 8 compute-intensive microbenchmarks are colocated on the same physical cores as the LC applications, but different hyperthreads. | Isolation | IDs to a given application. |
| Power | 12 compute-intensive microbenchmarks (power viruses) are mapped on the 12 logical cores of the 6 idle CPUs. | Power Isolation | The ACPI frequency driver with the "userspace" governor to set selected cores to a fixed frequency (1.2-2.2GHz with 100MHz increments), or with the "performance" governor to run at turbo frequency (the highest possible frequency based on load, power consumption, CPU temperature, etc [15]). |
| LLC Capacity LLC | We launch a cache-thrashing microbenchmark which continuously streams an array the size of the LLC. It runs on an idle core in the same socket as the LC application. We launch 12 cache-thrashing microbenchmarks whose aggregate | LLC | Intel's Cache Allocation Technology (CAT) [7, 32] is used for LLC way partitioning. It indirectly regulates memory bandwidth as well because memory traffic is |
| Bandwidth Memory Bandwidth | footprint is the size of the LLC, i.e., each thrashes 1/12 of the LLC. We launch 12 memory-thrashing microbenchmarks, generating 50GB/s of memory traffic (upper limit on the evaluated machine). | Isolation | highly correlated with cache hit rate. There is no mechanism available on the evaluated server platform to partition memory bandwidth directly. |
| Memory Capacity | We launch one memory-thrashing microbenchmark that streams 120GB out of the 128GB memory (8GB is reserved for OS). | Memory Isolation | Linux's <i>memory cgroups</i> is used to limit the maximum amount of memory capacity per container. |
| Disk Bandwidth | We launch <i>dd</i> with <i>of=/dev/null</i> . | Disk Isolation | Linux's <i>blkio cgroups</i> is used to throttle the maximum disk read bandwidth per container. |
| Network Bandwidth | We launch one <i>iperf3</i> client on an idle core, and direct its traffic to an idle machine running the <i>iperf3</i> server using 100 connections, each at 100Mbps bandwidth. | Network Isolation | Linux's <i>qdisc</i> traffic control scheduler [14] with hierarchical token bucket (HTB) queueing discipline is used to limit the egress network bandwidth. |

| Table 3. List of experimental | l setups for studying resou | rce interference (left), and isolation | on mechanisms per resource (right). |
|-------------------------------|-----------------------------|--|-------------------------------------|
| | | | |

Table 4. Impact of resource interference. Each row corresponds to one type of resource. Values in the table are the maximum percentage of *max load* for which the server can satisfy QoS when the LC application is running under interference. Cells with smaller numbers/darker colors mean that applications are more sensitive to that type of interference.

| | Memcached | Xapian | NGINX | Moses | MongoDB | Sphinx |
|-------------------|-----------|--------|-------|-------|---------|--------|
| Hyperthread | 0% | 0% | 0% | 0% | 90% | 0% |
| CPU | 10% | 50% | 60% | 70% | 100% | 30% |
| Power | 60% | 80% | 90% | 90% | 100% | 70% |
| LLC Capacity | 90% | 90% | 70% | 80% | 100% | 30% |
| LLC Bandwidth | 0% | 60% | 70% | 30% | 90% | 0% |
| Memory Bandwidth | 0% | 50% | 40% | 10% | 70% | 0% |
| Memory Capacity | 0% | 100% | 0% | 0% | 20% | 80% |
| Disk Bandwidth | 100% | 100% | 100% | 100% | 10% | 100% |
| Network Bandwidth | 20% | 90% | 10% | 90% | 90% | 80% |

are accurate [50, 63]. For Memcached, we use an in-house load generator, similar to mutilate [46], but converted to open-loop. For NGINX and MongoDB, we modified popular open-source generators, wrk2 [5] and YCSB [17], from closed- to open-loop. For Moses, Sphinx and Xapian, we use the open-loop load generators provided by Tailbench [37]. All the load generators use exponential inter-arrival time distributions [39] to simulate a Poisson process, where requests are sent continuously and independently at a constant average rate. We also use a Zipfian distribution for the request popularity [8, 47], and limit input loads to read-only, which correspond to the majority of requests in production systems, e.g., 95% of Memcached requests at Facebook [10].

Clients run on up to three Intel Xeon servers, with 10Gbps links to the server. We instantiate enough clients to avoid client-side saturation, therefore, end-to-end latencies, measured at the clients, are mostly due to server-side delays. For each experiment, we run the clients for one minute, which is long enough for tail latencies to converge to variances of less than 5%. We additionally run each experiment five times, and record the average throughput and latency.

3.3 Interference Study

To understand the impact of interference on tail latency, we colocate each LC workload with microbenchmarks [18] that stress different parts of the system. To ensure sufficient resources for the contentious microbenchmarks, we instantiate each application with 8 threads pinned to 8 hyperthreads on 8 different physical cores. Excluding the 8 IRQ cores, another 6 physical cores with 12 hyperthreads are available to the microbenchmarks. We study 9 shared resources in total, detailed in Table 3.

3.3.1 Interference Analysis

Table 4 shows the diverse impact of resource interference across the six applications. Usually applications are most sensitive to resources whose utilization they saturate. For instance, Moses and Sphinx have high demand for cache capacity and memory bandwidth, seen by their high LLC MPKI and memory bandwidth usage in Table 2. Interference



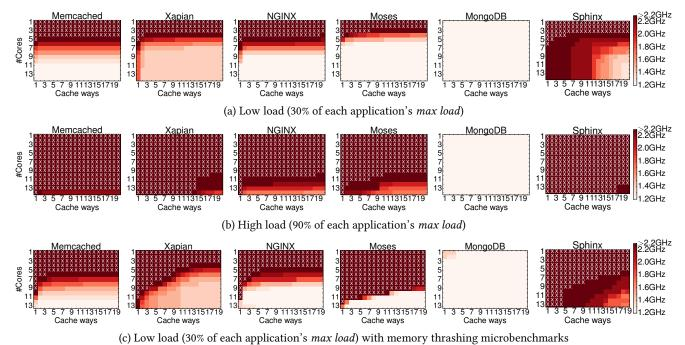


Figure 2. Sensitivity to resource allocation under different loads and interference sources. Each column/row represents a fixed number of cache ways/cores assigned to an application using the core and LLC isolation mechanisms. Each cell represents the minimum frequency needed to meet QoS under a given number of cores and cache ways. The darker the color, the higher the required frequency. Cells with cross marks mean that QoS cannot be satisfied even at the highest possible frequency.

in these resources results in QoS violations for these applications even at low loads. However, high usage of a resource does not always correlate with sensitivity to interference in the same resource. For example, Memcached is highly sensitive to memory bandwidth interference despite not using a lot of bandwidth itself (Table 2). Its sensitivity is instead caused by its very stringent QoS target: since Memcached requests have to finish in a few hundred microseconds, they cannot tolerate high memory access latencies.

For all applications except for MongoDB, time sharing the same hyperthread incurs unsustainably high latencies. Even after eliminating the overhead of context switching, sharing a physical core even on different hyperthreads results in significantly lower throughput. Since colocation on the same physical cores also leads to contention in L1 and L2 caches, which cannot be mitigated by either software or hardware isolation mechanisms, we disallow sharing of a physical core.

3.4 Isolation Study

The study above shows that 1) for each of the studied applications, there are resources that, when contented for, lead to QoS violations; 2) for each shared resource, there are applications that suffer from its interference. To eliminate destructive interference, modern platforms have incorporated software and hardware isolation mechanisms (Table 3). We use these isolations mechanisms to understand the sensitivity to resource allocations, and the trade-offs between allocations of different resources. We first run each application alone, using isolation mechanisms to cap the amount of allocated resources. This helps disentangle sensitivity to resource *allocation* from sensitivity to resource *contention*. We then colocate each application with contentious microbenchmarks, and study to what extent isolation mechanisms eliminate interference. We first study compute-related resources, including cores, power, and LLC, and then focus on storage-related resources, including memory and disk. We do not study network bandwidth in depth since, unlike other resources, it acts as a threshold, i.e., QoS can only be met when network bandwidth is sufficient, and does not improve thereafter.

3.4.1 Core, Power, and LLC Isolation

Figure 2a and 2b show sensitivity to compute-related resources when applications are at 30% and 90% of their respective *max load*. All applications except for MongoDB are most sensitive to core allocations, violating QoS when cores are insufficient. When cores are sufficient, both frequency and cache ways can be reduced while still meeting QoS. MongoDB is dominated by I/O traffic, and hence only requires a single core at the lowest frequency to meet QoS at high load.

Most applications are not highly sensitive to LLC allocations especially at low load. This is because cloud services have large datasets that do not fit in the LLC to begin with. However, for some applications like xapian, cache demand still increases at high load because of data reuse among concurrent requests [36]. Additionally, LLC isolation serves as an indirect way to reduce memory bandwidth contention, which applications are more sensitive to, as shown in Table 4, and for which there is no direct isolation mechanism. To show this effect, we repeat the same experiment but colocating each application with microbenchmarks that thrash memory bandwidth on idle cores. As seen in Figure 2c, the LLC demand increases substantially compared to the stand-alone applications of Figure 2a, making partitioning critical. Furthermore, the demand for cores and frequency also increases, because faster computation is needed to hide the high memory access latency caused by increased cache misses.

3.4.2 Memory and Disk Isolation

Most studied applications do not involve disk operations, and increasing their memory capacity allocation beyond the size of their respective datasets does not improve performance. However, applications like MongoDB are I/Ointensive, and use memory as a software cache to relieve traffic to persistent storage. As shown in Figure 3, as memory

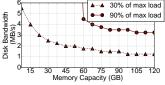


Figure 3. Sensitivity of MongoDB to memory capacity and disk bandwidth. Y-axis shows the minimum disk bandwidth to meet QoS under different memory allocations. At high load (90% of *max load*) with less than 60GB memory, MongoDB cannot meet QoS even with unconstrained disk bandwidth.

capacity increases, MongoDB achieves the same latency at lower disk bandwidth, as more requests hit in memory.

3.4.3 Resource fungibility

Key to the effectiveness of PARTIES is the observation that resources are *fungible*, i.e., they can be traded for each other. In Section 4, we show that this reduces the time PARTIES needs to find an allocation that satisfies QoS for two reasons: (1) for a given application and load, there is more flexibility in the resources that can be used to meet QoS for all coscheduled applications; and (2) the heuristic that explores the space of possible allocations can be kept relatively simple, as it is sufficient to find *one* satisfactory resource allocation. Indeed, Figures 2a-2c, and3 all clearly show that, for any application at any given load, there are multiple feasible resource tuples. For instance, when Moses is at high load, <10 cores, 11 cache ways, turbo frequency>, <14 cores, 11 cache ways, 1.8GHz>, and <14 cores, 2 cache ways, 2.2GHz> are all valid allocations that meet QoS.

4 PARTIES Design

PARTIES is a feedback-based controller that dynamically adjusts resource allocations between co-scheduled LC applications using fine-grained monitoring and resource partitioning, with the objective to meet all applications' QoS constraints. Below, we describe PARTIES in detail.

4.1 Design Principles

PARTIES is designed following four design principles:

- Resource allocation decisions are dynamic and finegrained. As shown in Section 3, LC applications are very sensitive to resource allocations, with suboptimal decisions – even by a small amount – leading to QoS violations. Fine-grained monitoring detects such short resource demand bursts, and prevents them from occurring.
- No a priori application knowledge and/or profiling is required. Creating an offline profile of resource interactions in all possible application colocations, even if feasible, would be prohibitively expensive. Moreover, obtaining this information is not always possible, especially in the context of a public cloud hosting previously-unknown workloads. Instead, *resource fungibility* (Section 3.4.3) enables PARTIES to find viable allocations entirely online and in a timely fashion, and without relying on per-application empirically-tuned parameters.
- The controller recovers from incorrect decisions fast. Since PARTIES explores the allocation space online, inevitably some of its decisions may be counterproductive. By leveraging fine-grained online monitoring, PARTIES quickly detects and recovers from such events.
- Migration is only used as a last resort When the aggregate resource demand of co-scheduled applications exceeds the server's total capacity, meeting QoS for all services becomes impossible. In such cases, workload migration is the only remedy left. Because of the high overhead of migration, if it becomes necessary, PARTIES selects the application whose performance will be impacted the least from migration, either because it is stateless, or because it has a very relaxed QoS target (see Section 4.2.1).

4.2 PARTIES Controller

PARTIES consists of a monitoring and a resource allocation component. The former monitors per-application tail latency, memory capacity and network bandwidth usage, while the latter uses them to determine appropriate resource allocations, and enforces them using isolation mechanisms.

4.2.1 Main controller operation

As shown in Algorithm 1, the controller starts from fair allocation, where each application receives an equal partition of all managed resources, and all processors run at nominal frequency. After initialization, tail latencies and resource utilizations are sampled every 500ms, and based on the measurements, resources may be adjusted, depending on each application's tail latency slack:

- If at least one application has little or negative slack, i.e., QoS is (about to be) violated, PARTIES will assign more resources to it, starting with application *S* with the smallest slack. This operation is carried out by *upsize(S)*.
- When all applications comfortably satisfy their target QoS, PARTIES will reduce the resource allocation of application

PARTIES

| Algorithm 1: PARTIES' main function. |
|---|
| // Start from fair allocation of all resources |
| initialization(); |
| while TRUE do |
| monitor tail latency and resource utilization for 500ms; |
| adjust_network_bandwidth_partition(); |
| for each application A do |
| $slack[A] \leftarrow (target[A] - latency[A]) / target[A];$ |
| end |
| find application L with the largest slack; |
| find application S with the smallest slack; |
| if <i>slack</i> [<i>S</i>] < 0.05 then |
| // At least one app may violate its QoS; prioritize the |
| one with the worst performance |
| upsize(S); |
| else |
| if $slack[L] > 0.2$ then |
| // All apps have slack; start reclaiming resources |
| from the one with the highest slack |
| downsize(L); |
| end |
| end |
| if cannot meet all applications' QoS targets for one minute |
| then |
| migrate(); |
| end |
| end |

L that exhibits the highest tail latency slack. This allows excess resources to be reclaimed by function downsize(L), either to reduce power consumption, or to invest towards additional best-effort jobs, improving the machine's utility.

The controller also maintains a timer to track how long a QoS violation has been occurring for, which is reset upon meeting QoS. If no resource allocation that meets all applications' QoS is found in one minute, migration is triggered to reduce the server load, and prevent prolonged performance degradation. We describe how the slack and migration thresholds are set in Section 4.3.

When migration is invoked, the process involves: 1) choosing an application to migrate; 2) creating a new instance of the application on a more lightly-loaded machine; 3) redirecting requests from the previous instance to the new one; 4) terminating the previous instance. When choosing which application to migrate, as per our design principles, PARTIES chooses the one that will incur the least migration overhead. Compared to stateful applications, stateless services do not require migration of data in memory, thus introduce lower migration overheads. When all colocated jobs are stateful, PARTIES chooses the one with the most relaxed QoS target.

Network bandwidth allocations are adjusted every 500ms via *adjust_network_bandwidth_partition()*. As mentioned in Section 3.4, network bandwidth acts as a threshold as opposed to a tradeable resource, thus the controller allocates

Algorithm 2: PARTIES' *upsize(A)* function increases the resource allocation of application *A* to resolve its QoS violation. *action* is a global variable that corresponds to a pair of <direction, resource> that reflects which resource will be adjusted and how, for each application.

| // Choose a resource to adjust |
|--|
| if $action[A]$.direction \neq UP then |
| $ $ action[A] \leftarrow next_action(action[A], UP) |
| end |
| take_action(A); |
| previous_latency[A] \leftarrow latency[A]; |
| monitor tail latency and resource utilization for 500ms; |
| if latency[A] > previous_latency[A] then |
| // Latency has not decreased. Adjust another resource next |
| time. |
| action[A] \leftarrow next_action(action[A], UP); |
| end |

Algorithm 3: PARTIES' *downsize*(*A*) function reclaims excess resources from app *A* to improve total utility.

| // Choose a resource to adjust |
|---|
| if $action[A]$.direction \neq DOWN then |
| $ $ action[A] \leftarrow next_action(action[A], DOWN) |
| end |
| take_action(A); |
| monitor tail latency and resource utilization for 500ms; |
| $slack[A] \leftarrow (target[A] - latency[A]) / target[A];$ |
| if <i>slack</i> [<i>A</i>] < 0.05 then |
| // QoS is about to be violated. Revert the adjustment and |
| adjust another resource next time. |
| revert_back(A); |
| action[A] \leftarrow next_action(action[A], DOWN); |
| end |

bandwidth based on each application's usage. If bandwidth slack is less than 0.5Gbps, the bandwidth partition is increased by 0.5Gbps at a time. If slack is larger than 1Gbps, unused bandwidth is reclaimed in steps of 0.5Gbps.

4.2.2 Upsizing and Downsizing Allocations

The *upsize* and *downsize* functions (Algorithm 2 and 3) shift resources to or from an application. To do so, they first select a resource to adjust, and then evaluate the impact of the adjustment by monitoring latency and utilization. In *upsize*, an adjustment is beneficial if latency decreases, while in *downsize*, an adjustment is acceptable as long as QoS is still satisfied post-adjustment. If the adjustment is not beneficial, the controller switches to a different resource in the next interval. Moreover, if in *downsize*, the action is immediately reverted to quickly recover from the previously incorrect decision. To prevent unnecessary QoS violations due to aggressive downsizing in the future, downsizing of this application is disabled for 30 seconds. The action is not reverted in *upsize* in case the application lacks multiple resources (e.g., it needs more memory capacity and more cores). This may result in temporary oversubscription, however, excess resources will be reclaimed later once QoS is comfortably met.

4.2.3 Resource Ordering

The most important step in *upsize* and *downsize* is deciding which resource to adjust (function *next_action*). We represent allocation decisions as *< direction, resource>* pairs. There are ten actions in total: *<*UP/DOWN, CORE/CACHE/FREQ/MEM/DISK>, which correspond to increasing or decreasing cores, cache space, frequency, memory capacity, and disk bandwidth. Because PARTIES does not assume any a priori knowledge about each application's characteristics, it picks the initial resource to adjust randomly. This ensures that the controller is generally applicable to any LC application regardless of which resources it is sensitive to. Since decisions happen at a subsecond granularity, even if the controller does not select the most critical resource first, it will at worst select it within the next four decision intervals.

PARTIES remembers the most recent action for each application. Figure 4 illustrates the detailed transitions between actions. For instance, if application A needs to be upsized, action[A] will land in a random state in one of the UP wheels. Assume it lands in memory capacity in the storage wheel (i.e., action[A] is assigned to <UP, MEM>). If adjusting memory capacity does not improve latency, *action*[A] moves to the next resource (i.e., disk bandwidth) in the same wheel. If A is indeed in need of memory capacity and/or disk bandwidth, its latency should drop. If not, the controller will start adjusting compute resources by randomly selecting a resource in the compute wheel. Unlike resources in the storage wheel where the benefit in performance is almost always immediate, adjusting compute resources may require multiple rounds before there are noticeable performance gains. Indeed, when an application is severely starved for compute resources, fine-grained adjustments, e.g., in frequency, are not enough to dissipate the long queues that have built up in the system. Every time the controller completes a turn in the compute wheel, it checks memory utilization before deciding whether to initiate another round or to jump to the storage wheel. If memory slack is large and latency does not drop after scaling compute up, there is a high probability that the allocated compute resources are not yet sufficient. On the other hand, if memory is almost saturated, the QoS violation is likely due to an increasing dataset, in which case the controller jumps to the storage wheel.

Skipping states: There are a few corner cases that require states of a wheel to be skipped. First, when an application already has the max/min amount of a resource *R*, and the next action requires upsizing/downsizing that resource, *next_action* is called again to select a different resource. Second, for inmemory applications like Memcached, which will exhibit out-of-memory errors when memory is insufficient, the <DOWN,

Shuang Chen, Christina Delimitrou, and José F. Martínez

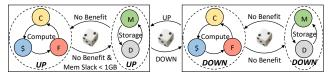


Figure 4. Transitions (*arrows*) between actions (*nodes*) in function *next_action*. For each UP or DOWN direction, tradeable resources are grouped into *trading wheels* (compute and storage). Transitions between wheels within the same direction happen when options for the current wheel have been exhausted. Transitions between directions (opposite sides in the figure) happen when the controller moves from *upsize* to *downsize* or vice versa.

MEM> state in the storage wheel is skipped if memory capacity slack is less than 1GB. These services are easily identifiable by monitoring their disk bandwidth usage.

4.2.4 Enforcing Resource Allocations

PARTIES uses interfaces provided by the OS and the hardware platform (Table 3) to enforce resource isolation. Algorithm 4 shows how resources are adjusted. When attempting to upsize application A, the find victim application() function looks for an application to reclaim resources from. If BE jobs are present, PARTIES always reclaim resources from them first. Otherwise, the victim is usually the LC application with the highest tail latency slack. The only exception is when *action*[A] is <UP, MEMORY>, to avoid applications being killed by the OS due to out of memory (OOM) errors, find_victim_application() returns the application with the greatest memory capacity slack. It only returns the LC application with the greatest tail latency slack when no service has memory slack larger than 1GB. On the other hand, when attempting to downsize LC application A, if BE jobs are present, the controller yields the reclaimed resources to them. Otherwise, the reclaimed resources remain idle. Each interval adjusts resources at a fine granularity (one physical core, one cache way, 100MHz frequency, 1GB memory, or 1GB/s disk bandwidth), to minimize the impact on the victim application in *upsize()*, or on the application A itself in downsize(). Finally, in upsize(), if both the upsized and victim application are in the same resource of an UP wheel, the victim will move to the next resource in the wheel to break the resource ping-ponging between the two applications.

4.3 Discussion

What does PARTIES need to know about applications? PARTIES does not need any offline profiling, or a priori application knowledge except for their QoS targets. However, to reduce out-of-memory errors for in-memory applications during resource adjustments, a short online profiling is in need to classify if an application is in-memory. To do so, PAR-TIES monitors each application's disk bandwidth usage for one second at the start of each application. An application is classified as in-memory when it does not involve I/O at all.

| Algo | orithm 4: PARTIES' <i>take_action(A)</i> function. |
|------|---|
| if a | action[A].direction == UP then |
| | // find a BE or LC application to reclaim resources from |
| | V = find_victim_application(); |
| | move resources from V to A; |
| | if <i>V</i> is latency critical and action[<i>V</i>] == action[<i>A</i>] then |
| | // avoid moving the same resource back and forth |
| | between two applications |
| | action[V] = next_action(action[V], UP); |
| | end |
| els | e |
| | // find an LC application to give reclaimed resources to |
| | V = find_recipient_application(); |
| | move resources from A to V; |
| end | 1 |

How is latency monitored? We monitor the latency of all requests on the client, via each service's workload generator. Since we instantiate enough clients to avoid client-side saturation, the end-to-end latencies mostly reflect serverside delays. In a private cloud, internal applications are already instrumented to report their performance, therefore the cloud provider has access to all necessary performance metrics. In a public cloud, the applications either report their own performance, or allow the cloud provider to insert probe points to measure it. In a distributed deployment, a per-node local PARTIES agent will interact with a cluster scheduler which records end-to-end latencies that account for request fanout, and reports per-server QoS targets. We also examined monitoring low-level performance metrics (e.g., CPI [61]). Although they can distinguish nominal from heavily-problematic behavior, they are less effective when requiring fine-grained decisions, e.g., capturing relative performance slack across co-scheduled applications.

How are the controller parameters determined? The controller uses multiple threshold and step constants:

- The decision interval is set to 500ms by default. Although more frequent monitoring enables faster detection of QoS violations, overly fine-grained latency polling leads to noisy and unstable results, as there are not enough requests accummulated for tail latency to converge. Longer intervals provide better stability, but delay convergence.
- The latency slack for upsizing an allocation is set to 5% by default. Larger values make the controller more proactive at detecting potential QoS violations, however, they are also prone to raising false alarms which hurt resource efficiency. The slack for downsizing an allocation is set to 20% by default. Smaller values can result in overly aggressive resource reclamations which hurt performance, while larger values lead to poor utilization. The two thresholds are configured based on a sensitivity study on a subset of the examined applications, and their effectiveness is validated with the remaining LC services.

- The timer that triggers migration is set to 1min based on PARTIES's worst-case convergence time (see Section 5.4 for details on convergence). Shortening it would cause unnecessary migrations, while lengthening it would allow long-standing QoS violations.
- Finally, the granularity of resources adjusted per interval is set to 1 core, 1 cache way, 100MHz frequency, 1GB of memory, and 1GBps disk bandwidth. Coarser granularity can lead to overly aggressive resource reclamation and QoS violations, while finer granularity prolongs convergence.

What if upsizing one application violates the QoS of another? Since PARTIES orders applications by increasing latency slack, if upsizing one application causes a QoS violation for the victim, the latter will also be upsized when it has the smallest latency slack. Moreover, PARTIES reduces resource ping-ponging by ensuring that when the victim application is upsized, it will not start from the same resource as the application it yielded resources to (see *take_action* function in Algorithm 4). Resource fungibility allows PARTIES to arrive to an acceptable resource allocation, as different resource vectors have an equivalent effect on performance.

Will an application keep getting QoS violations because of unsuccessful downsizing? This could happen when removing any resource brings latency slack from 20%+ to 5%-. In practice, this happens rarely as large slack usually signals excessive allocated resources. However, to prevent this pathological case, downsizing an application is disabled for 30s once an incorrect *downsize* action was reverted.

How frequent is migration? Migration happens only when the migration timer expires. In practice, migrations are rare and only occur when the server is oversubscribed, i.e., the aggregate load exceeds the machine's capacity.

How are job schedulers influenced in the presence of PARTIES? PARTIES is a per-node resource manager that runs locally and manages co-scheduled applications placed by the cluster-level scheduler. The scheduler periodically interacts with PARTIES to ensure that individual machines are neither overloaded nor oversubscribed.

5 Evaluation

5.1 Methodology

We evaluate PARTIES on a high-end server; details on our platforms and LC applications can be found in Section 3.1. Since PARTIES is an intra-node manager, it can simply be replicated across multiple machines. Only in the case of migrations a central coordinator with global cluster visibility is required to determine the destination machine.

In addition to LC applications, we create a multi-threaded BE job running in a separate container. The BE application consists of 14 threads of compute-intensive, and 14 threads of memory-thrashing microbenchmarks. Its throughput is defined as the aggregate throughput across microbenchmarks.

We first evaluate scenarios where applications run at constant loads, and later explore diurnal load patterns. We inject

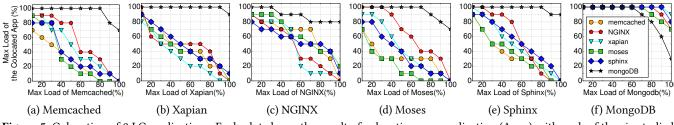


Figure 5. Colocation of 2 LC applications. Each plot shows the result of colocating one application (App₁) with each of the six studied applications (App₂). Each line shows the maximum percentage of App₂'s *max load* (y-axis) that can be achieved without a QoS violation when App₁ is running at the fraction of its own *max load* indicated on the x-axis.

applications with loads from 10% to 100% of their respective *max load* (Section 3.1), in 10% load increments. We test all load combinations for a given *N*-app mix, for a total of 10^N combinations. For each run, we allow 30s of warm-up and 60s of measurement, repeated 3 times. This is long enough for PARTIES to converge in all cases when the machine is not oversubscribed. If a satisfactory allocation in which all apps meet their QoS cannot be found after 1min, we signal that PARTIES is unable to deliver QoS for that configuration.

5.2 Constant Load

5.2.1 PARTIES Effectiveness

Figure 5 shows colocations of 2 LC-application mixes under PARTIES. In general, an application can operate at high load without violating QoS whenever the colocated application runs at a modest fraction of its own *max load* (typically 40-60%). MongoDB is a particularly amenable co-runner due to its low compute demands, with both MongoDB and its colocated application successfully running close to their respective *max load*. The only exception is when both applications are MongoDB instances, in which case the aggregate throughput cannot exceed 160% because of I/O contention.

PARTIES is designed to support any number of LC applications. To illustrate this, we also show results for threeand six-application mixes in Figure 6. To conserve space, we show only the most challenging of the 3-application mixes, namely those with Memcached and Xapian, which have the strictest QoS of all studied applications (Table 2). PARTIES again meets QoS for all co-scheduled applications, up until the point where the machine becomes oversubscribed. As before, MongoDB's I/O-bound behavior enables more resources to be yielded to the other services.

5.2.2 Comparison with Heracles

Heracles [43] is the most relevant prior work on resource allocation for LC applications. Unlike PARTIES, *Heracles* is designed for a single LC job running with one or more lowpriority BE jobs. Thus, when evaluating *Heracles* with multiple LC services, we select the one with the strictest QoS as the LC application, and treat the others as BE jobs. Note that in *Heracles*, there is no partitioning between BE jobs.

We compare PARTIES and *Heracles* using *Effective Machine Utilization* (EMU), a metric used in the *Heracles* evaluation [43], defined as the max aggregate load of all colocated

applications, where each application's load is expressed as a percentage of its *max load*, as before. Note that EMU can be above 100% due to better bin-packing of shared resources. Figure 7 shows the EMU achieved by *Heracles* for 2- up to 6-app mixes. PARTIES achieves 13% higher EMU for 2-app mixes on average. This difference increases with the number of co-scheduled applications. For 6-app mixes, PARTIES achieves on average 61% higher EMU than *Heracles*.


There are several factors that justify these results:

- Heracles suspends BE jobs upon detecting a QoS violation, which is counterproductive when the colocated jobs are also latency-critical. PARTIES instead adjusts the partitioning of multiple resources to find a configuration that meets the QoS of all co-scheduled LC applications.
- There is no resource partitioning between BE jobs in *Heracles*, which is problematic when there are 3 or more colocated LC applications. This leads to lower EMU for *Heracles*, with the gap between *Heracles* and PARTIES increasing with the number of colocated services.
- *Heracles* uses several resource subcontrollers that operate independently from each other. For example, *Heracles* may adjust frequency and cores at the same time, which may be too aggressive in *downsize* and too conservative in *upsize*. It also does not leverage the fact that these two resources are tradeable with each other. Instead in PARTIES, only one resource is adjusted in each interval.
- *Heracles* does not support partitioning of memory capacity or disk bandwidth. This particularly shows up when multiple I/O-bound workloads, e.g., 2 instances of MongoDB, are colocated on the same physical host.

5.2.3 Comparison with Other Resource Controllers

Next, we examine the most challenging three-app mix, Memcached, Xapian, and NGINX, which have the strictest QoS requirements of all studied applications. In addition to *Heracles*, we also compare with two other controllers:

- Unmanaged: No isolation mechanisms are used, and the ACPI frequency driver is set to the default "ondemand" governor. The unmanaged environment relies on the OS to schedule applications and manage resources.
- Oracle: An ideal manager that always finds a viable allocation, if one exists, via exhaustive offline profiling.



(a) Colocation of Memcached and Xapian with each of the remaining four applications.

(b) Colocation of all 6 services

Figure 6. Colocation of 3- and 6-app mixes. The heatmap values are the max percentage of the third app's (or NGINX in the 6-app mix) *max load* that can be achieved without QoS violations when Memcached and Xapian run at the fraction of their *max loads* indicated in the x and y axes, respectively. In the 6-app mix, Moses, Sphinx, and MongoDB are at 10%, 10% and 100% of their respective *max load* (not shown).

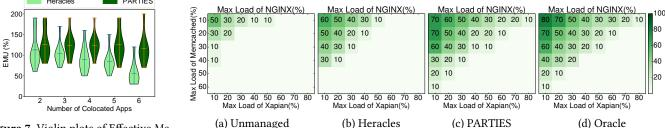


Figure 7. Violin plots of Effective Machine Utilization (EMU) with constant load for 2- to 6-app mixes. Red markers show min, mean, and max EMU.

Figure 8 shows the maximum achievable load under QoS for the four controllers. *Unmanaged* performs the worst, as it does not directly manage interference. Compared to *Heracles*, when Memcached and Xapian operate at the same load, NGINX consistently achieves 10%-30% higher load with PARTIES. Even pushing utilization by 10-20% translates to huge cost benefits when multiplied across 10,000s machines in a datacenter. Alternatively, this also means that under the same load, PARTIES uses fewer resources than *Heracles*, leaving more room for power savings, or additional BE jobs.

PARTIES in fact behaves similarly to Oracle, achieving at most 10% lower EMU than the oracular controller. There are two reasons for the gap between PARTIES and Oracle. First, PARTIES upsizes the application with the most severe QoS violation at each interval. When the aggregate load is very high, and there are only a few viable allocations, always prioritizing the service with the smallest latency slack can result in ping-ponging effects between severely resource-starved applications. Second, when an application is very resource-constrained, any resource adjustment would need more than 500ms to take effect, especially when tuning compute resources, due to the long queues that have built up in the system. This makes PARTIES over-allocate resources in the compute wheel. Increasing the monitoring interval would resolve this issue but delay convergence; given that this is only needed in pathological cases where the machine is oversubscribed, we keep the monitoring interval the same as before (500ms).

5.3 Fluctuating Load

Figure 8. Colocation of Memcached (M), Xapian (X) and NGINX (N) with different resource

managers. The values in the heatmaps are the max percentage of N's max load achieved without

QoS violations when M and X run at the fraction of their max loads indicated in the y and x axes.

We now evaluate how PARTIES behaves with dynamically changing load. Datacenter applications often experience fluctuations in their load, such as diurnal patterns where load is high at daytime, and gradually decreases during the night. To simulate this scenario, we choose a three-application mix with Memcached, Xapian, and Moses. This mix includes the two applications with the strictest QoS, plus the one with the most pressure on memory bandwidth (Moses). We vary the load of Memcached from 10% to 60%, and set the load of Moses and Xapian at 10 and 20% of their respective *max load*. Figure 9 shows how PARTIES dynamically tunes resources to adjust to Memcached's load variation. Since adjusting network bandwidth is trivial, and these applications do not contend for memory capacity and disk bandwidth, we only show compute-related resources in the plot.

In the beginning, all three services are lightly loaded. PAR-TIES starts with a fair allocation of all resources. As the system is lightly loaded, PARTIES detects a large slack in the tail latency of all services (Memcached first, then Moses and Xapian), and decreases their core and cache allocations. The BE job therefore gets more resources, and higher throughput.

At 25s, the load of Memcached quickly ramps up from 10% to 60% of its *max load*. *Unmanaged* and *Heracles* start faltering when Memcached's load increases to 40% at around 60s. *Unmanaged* results in a dramatic increase in latency, whereas *Heracles* detects the QoS violation, and pauses all other applications for five minutes, as specified in [43]. As a result,



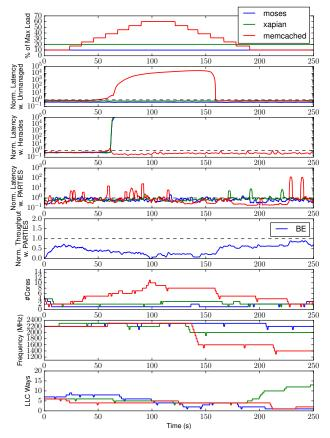


Figure 9. Latency and resource allocations with *Unmanaged*, *Heracles*, and PARTIES with varying load for Memcached. Moses and Xapian operating at 10% and 20% of their respective *max load*. Memcached starts at 10% of its *max load*, and gradually reaches 60%, where it remains for one minute. The load then gradually drops back to 10%. Latencies are normalized to their respective QoS; a value larger than one signifies a QoS violation. BE throughput is normalized to its max throughput in isolation. The y-scale of latency figures is logarithmic.

Moses and Xapian experience rapidly increasing latencies, and eventually drop requests. PARTIES detects latency spikes as load increases, and gradually moves more resources to Memcached. At the same time, the BE throughput drops due to fewer available resources. When Memcached is at 60% of its *max load*, both Memcached and Xapian start experiencing QoS violations. PARTIES upsizes their resources accordingly. As a result, it finds a valid allocation within 20s, preventing any further QoS violations.

At around 120s, even though Memcached's load starts to decrease, resources are not reclaimed immediately, as latency slack is still small. To prevent a potential latency surge, PAR-TIES downsizes an application only when its latency slack is larger than 0.2; this happens at 135s. Subsequently, the BE throughput increases, as the aggregate LC load decreases. Even though there are still occasional short QoS violations during this period, latencies recover quickly, as incorrect *downsize* actions are immediately reverted.

5.4 PARTIES Overhead

PARTIES is currently implemented as a user-level runtime that polls the latency and resource utilization of applications, and interacts with the OS and hardware to adjust allocations. The runtime is pinned on core 0, taking 15% of its CPU utilization (monitoring and resource adjustment each take 10% and 5%, respectively).

Figure 10 shows convergence time for 2- up to 6-LC app mixes with constant loads. PARTIES takes a few seconds (when the initial partition works), up to sixty seconds (worst case of all six LC applications colocated) to converge to an allocation without QoS violations. In general, conver-

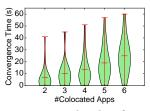


Figure 10. Violin plot of convergence time for 2 to 6-app mixes. Red markers show the min, mean, and max.

gence time depends on the load of each application, and the number of colocated applications. Note that, although the total search space grows exponentially with the number of colocated interactive applications, convergence time in practice grows much more slowly: when moving from 2- to 6-LC application mixes, average convergence time increases by 2.8x even though the search space increases by several orders of magnitude. This is because PARTIES does not attempt to find the optimal resource allocation: rather, it stops the exploration the moment all applications meet their QoS, which greatly reduces the exploration time. PARTIES then relies on *downsize()* (Algorithm 3) to further close the gap between the selected and optimal allocations.

6 Conclusion

We have presented PARTIES, an online resource controller that enables multiple latency-critical applications to share a physical host without QoS violations. PARTIES leverages both hardware and software isolation mechanisms to preserve QoS, and assumes no a priori information about any of the co-scheduled services. We have evaluated PARTIES against state-of-the-art mechanisms, and showed that it achieves considerably higher throughput, while satisfying QoS in the face of varying loads, and that its gains increase with the number of co-scheduled applications.

Acknowledgments

We thank Daniel Sanchez, David Lo, and the anonymous reviewers for their feedback. This work was supported in part by Air Force award FA9550-5-1-0311; by NSF and the Semiconductor Research Corporation (SRC) through the DEEP3M Center, which is part of the E2CDA program; and by DARPA and SRC through the CRISP Center, which is part of the JUMP program. Christina Delimitrou was supported by NSF award CNS-1422088, by a Facebook Faculty Award, and by a John and Norma Balen Sesquicentennial Faculty Fellowship.

References

- [1] Memcached official website. http://memcached.org.
- [2] MongoDB official website. http://www.mongodb.com.
- [3] NGINX official website. http://nginx.org.
- [4] Usage statistics and market share of NGINX for websites. https://w3techs.com/technologies/details/ws-nginx/all/all.
- [5] Wrk2: A constant throughput, correct latency recording variant of wrk. https://github.com/giltene/wrk2.
- [6] Xapian project website. http://github.com/xapian/xapian.
- [7] Intel @64 and IA-32 Architecture Software Developer's Manual, vol3B: System Programming Guide, Part 2, 2014.
- [8] Lada A Adamic and Bernardo A Huberman. Zipf's law and the internet. *Glottometrics*, 2002.
- [9] Amazon EC2. http://aws.amazon.com/ec2/.
- [10] Berk Atikoglu, Yuehai Xu, Eitan Frachtenberg, Song Jiang, and Mike Paleczny. Workload analysis of a large-scale key-value store. In Proceedings of the 2012 ACM SIGMETRICS Joint International Conference on Measurement and Modeling of Computer Systems, 2012.
- [11] Luiz Barroso and Urs Hoelzle. The Datacenter as a Computer: An Introduction to the Design of Warehouse-Scale Machines. Synthesis lectures on computer architecture, 2013.
- [12] Ramazan Bitirgen, Engin Ipek, and José F. Martínez. Coordinated management of multiple interacting resources in chip multiprocessors: A machine learning approach. In *Proceedings of the 41st annual IEEE/ACM International Symposium on Microarchitecture*, 2008.
- [13] Sergey Blagodurov, Alexandra Fedorova, Evgeny Vinnik, Tyler Dwyer, and Fabien Hermenier. Multi-objective job placement in clusters. In Proceedings of the International Conference for High Performance Computing, Networking, Storage and Analysis, 2015.
- [14] Martin A. Brown. Traffic control howto. http://linux-ip.net/articles/ Traffic-Control-HOWTO/.
- [15] James Charles, Preet Jassi, Narayan S Ananth, Abbas Sadat, and Alexandra Fedorova. Evaluation of the Intel® core i7 turbo boost feature. In *IEEE International Symposium on Workload Characterization*, 2009.
- [16] Shuang Chen, Shay GalOn, Christina Delimitrou, Srilatha Manne, and José F. Martínez. Workload characterization of interactive cloud services on big and small server platforms. In *IEEE International Symposium on Workload Characterization*, 2017.
- [17] Brian F Cooper, Adam Silberstein, Erwin Tam, Raghu Ramakrishnan, and Russell Sears. Benchmarking cloud serving systems with ycsb. In Proceedings of the 1st ACM Symposium on Cloud Computing, 2010.
- [18] Christina Delimitrou and Christos Kozyrakis. iBench: Quantifying interference for datacenter applications. In *IEEE International Sympo*sium on Workload Characterization, 2013.
- [19] Christina Delimitrou and Christos Kozyrakis. Paragon: QoS-aware scheduling for heterogeneous datacenters. In Proceedings of the Eighteenth International Conference on Architectural Support for Programming Languages and Operating Systems, 2013.
- [20] Christina Delimitrou and Christos Kozyrakis. QoS-aware scheduling in heterogeneous datacenters with paragon. In ACM Transactions on Computer Systems, Vol. 31 Issue 4, 2013.
- [21] Christina Delimitrou and Christos Kozyrakis. Quasar: Resourceefficient and qos-aware cluster management. In Proceedings of the Nineteenth International Conference on Architectural Support for Programming Languages and Operating Systems, 2014.
- [22] Christina Delimitrou and Christos Kozyrakis. HCloud: Resourceefficient provisioning in shared cloud systems. In Proceedings of the Twenty First International Conference on Architectural Support for Programming Languages and Operating Systems, 2016.
- [23] Christina Delimitrou and Christos Kozyrakis. Bolt: I know what you did last summer... in the cloud. In Proceedings of the Twenty-Second International Conference on Architectural Support for Programming Languages and Operating Systems. ACM, 2017.
- [24] Christina Delimitrou, Daniel Sanchez, and Christos Kozyrakis. Tarcil: Reconciling Scheduling Speed and Quality in Large Shared Clusters.

In Proceedings of the Sixth ACM Symposium on Cloud Computing, 2015.

- [25] Alexandra Fedorova, Margo Seltzer, and Michael D Smith. Improving performance isolation on chip multiprocessors via an operating system scheduler. In Proceedings of the 16th International Conference on Parallel Architecture and Compilation Techniques, 2007.
- [26] Michael Ferdman, Almutaz Adileh, Onur Kocberber, Stavros Volos, Mohammad Alisafaee, Djordje Jevdjic, Cansu Kaynak, Adrian Daniel Popescu, Anastasia Ailamaki, and Babak Falsafi. Clearing the clouds: A study of emerging scale-out workloads on modern hardware. In Proceedings of the Seventeenth International Conference on Architectural Support for Programming Languages and Operating Systems, 2012.
- [27] Brad Fitzpatrick. Distributed caching with memcached. In *Linux Journal, Volume 2004, Issue 124,* 2004.
- [28] Yu Gan and Christina Delimitrou. The Architectural Implications of Cloud Microservices. In *Computer Architecture Letters*, vol. 17, iss. 2, Jul-Dec 2018.
- [29] Yu Gan, Yanqi Zhang, Dailun Cheng, Ankitha Shetty, Priyal Rathi, Nayantara Katarki, Ariana Bruno, Justin Hu, Brian Ritchken, Brendon Jackson, Kelvin Hu, Meghna Pancholi, Brett Clancy, Chris Colen, Fukang Wen, Catherine Leung, Siyuan Wang, Leon Zaruvinsky, Mateo Espinosa, Yuan He, and Christina Delimitrou. An Open-Source Benchmark Suite for Microservices and Their Hardware-Software Implications for Cloud and Edge Systems. In Proceedings of the Twenty Fourth International Conference on Architectural Support for Programming Languages and Operating Systems, April 2019.
- [30] Yu Gan, Yanqi Zhang, Kelvin Hu, Yuan He, Meghna Pancholi, Dailun Cheng, and Christina Delimitrou. Seer: Leveraging Big Data to Navigate the Complexity of Performance Debugging in Cloud Microservices. In Proceedings of the Twenty Fourth International Conference on Architectural Support for Programming Languages and Operating Systems, April 2019.
- [31] Google container engine. https://cloud.google.com/container-engine.
- [32] intel-cmt-cat: a user-space software for Intel® resource director technology. https://github.com/01org/intel-cmt-cat.
- [33] Michael Isard, Vijayan Prabhakaran, Jon Currey, Udi Wieder, Kunal Talwar, and Andrew Goldberg. Quincy: fair scheduling for distributed computing clusters. In Proceedings of the ACM SIGOPS 22nd Symposium on Operating Systems Principles, 2009.
- [34] Vatche Ishakian, Raymond Sweha, Jorge Londono, and Azer Bestavros. Colocation as a service: Strategic and operational services for cloud colocation. In the 9th IEEE International Symposium on Network Computing and Applications, 2010.
- [35] Harshad Kasture, Davide B Bartolini, Nathan Beckmann, and Daniel Sanchez. Rubik: Fast analytical power management for latency-critical systems. In Proceedings of the 48th International Symposium on Microarchitecture, 2015.
- [36] Harshad Kasture and Daniel Sanchez. Ubik: Efficient cache sharing with strict QoS for latency-critical workloads. In Proceedings of the 19th International Conference on Architectural Support for Programming Languages and Operating Systems, 2014.
- [37] Harshad Kasture and Daniel Sanchez. Tailbench: a benchmark suite and evaluation methodology for latency-critical applications. In *IEEE International Symposium on Workload Characterization*, 2016.
- [38] Philipp Koehn, Hieu Hoang, Alexandra Birch, Chris Callison-Burch, Marcello Federico, Nicola Bertoldi, Brooke Cowan, Wade Shen, Christine Moran, Richard Zens, et al. Moses: Open source toolkit for statistical machine translation. In *Proceedings of the 45th Annual Meeting of the ACL on Interactive Poster and Demonstration Sessions*, 2007.
- [39] Jacob Leverich and Christos Kozyrakis. Reconciling high server utilization and sub-millisecond quality-of-service. In *Proceedings of the* 9th European Conference on Computer Systems, 2014.
- [40] Jialin Li, Naveen Kr Sharma, Dan RK Ports, and Steven D Gribble. Tales of the tail: Hardware, OS, and application-level sources of tail latency. In Proceedings of the ACM Symposium on Cloud Computing, 2014.

- [41] Sheng Li, Hyeontaek Lim, Victor W. Lee, Jung Ho Ahn, Anuj Kalia, Michael Kaminsky, David G. Andersen, O. Seongil, Sukhan Lee, and Pradeep Dubey. Architecting to achieve a billion requests per second throughput on a single key-value store server platform. In *Proceedings* of the 42nd Annual International Symposium on Computer Architecture, 2015.
- [42] David Lo, Liqun Cheng, Rama Govindaraju, Luiz André Barroso, and Christos Kozyrakis. Towards energy proportionality for large-scale latency-critical workloads. In Proceedings of the 41st Annual International Symposium on Computer Architecuture, 2014.
- [43] David Lo, Liqun Cheng, Rama Govindaraju, Parthasarathy Ranganathan, and Christos Kozyrakis. Heracles: Improving resource efficiency at scale. In Proceedings of the 42nd Annual International Symposium on Computer Architecture, 2015.
- [44] Jason Mars and Lingjia Tang. Whare-map: heterogeneity in "homogeneous" warehouse-scale computers. In Proceedings of the 40th Annual International Symposium on Computer Architecture, 2013.
- [45] Jason Mars, Lingjia Tang, Robert Hundt, Kevin Skadron, and Mary Lou Soffa. Bubble-up: increasing utilization in modern warehouse scale computers via sensible co-locations. In *Proceedings of the 44th IEEE/ACM International Symposium on Microarchitecture*, 2011.
- [46] Memcached load generator. https://github.com/leverich/mutilate.
- [47] Lakshmish Ramaswamy, Ling Liu, and Arun Iyengar. Cache clouds: Cooperative caching of dynamic documents in edge networks. In Proceedings of the 25th IEEE International Conference on Distributed Computing Systems, 2005.
- [48] Amitabha Roy, Ivo Mihailovic, and Willy Zwaenepoel. X-Stream: Edgecentric graph processing using streaming partitions. In *Proceedings of the Twenty-Fourth ACM Symposium on Operating Systems Principles*, 2013.
- [49] Daniel Sanchez and Christos Kozyrakis. Vantage: Scalable and Efficient Fine-Grain Cache Partitioning. In Proceedings of the 38th annual International Symposium in Computer Architecture, 2011.
- [50] Bianca Schroeder, Adam Wierman, and Mor Harchol-Balter. Open versus closed: A cautionary tale. In Proceedings of the Third Conference on Symposium on Networked Systems Design & Implementation, 2016.
- [51] Malte Schwarzkopf, Andy Konwinski, Michael Abd-El-Malek, and John Wilkes. Omega: flexible, scalable schedulers for large compute clusters. In Proceedings of the 8th ACM European Conference on Computer Systems, 2013.
- [52] Johannes Thönes. Microservices. IEEE Software, 32(1):116-116, 2015.
- [53] Abhishek Verma, Luis Pedrosa, Madhukar Korupolu, David Oppenheimer, Eric Tune, and John Wilkes. Large-scale cluster management

at google with borg. In Proceedings of the Tenth European Conference on Computer Systems, 2015.

- [54] Willie Walker, Paul Lamere, Philip Kwok, Bhiksha Raj, Rita Singh, Evandro Gouvea, Peter Wolf, and Joe Woelfel. Sphinx-4: A flexible open source framework for speech recognition. In *Sun Microsystems, Inc.*, 2004.
- [55] Xiaodong Wang, Shuang Chen, Jeff Setter, and José F. Martínez. SWAP: Effective fine-grain management of shared last-level caches with minimum hardware support. In 2017 IEEE International Symposium on High Performance Computer Architecture, 2017.
- [56] Xiaodong Wang and José F Martínez. XChange: A market-based approach to scalable dynamic multi-resource allocation in multicore architectures. In *International Symposium on High Performance Computer Architecture*, 2015.
- [57] Carole-Jean Wu and Margaret Martonosi. A comparison of capacity management schemes for shared CMP caches. In Proceedings of the 7th Workshop on Duplicating, Deconstructing, and Debunking, 2008.
- [58] Hailong Yang, Alex Breslow, Jason Mars, and Lingjia Tang. Bubble-flux: precise online qos management for increased utilization in warehouse scale computers. In Proceedings of the 40th International Symposium on Computer Architecture, 2013.
- [59] Matei Zaharia, Dhruba Borthakur, Joydeep Sen Sarma, Khaled Elmeleegy, Scott Shenker, and Ion Stoica. Delay scheduling: a simple technique for achieving locality and fairness in cluster scheduling. In Proceedings of the European conference on Computer systems, 2010.
- [60] Matei Zaharia, Mosharaf Chowdhury, Tathagata Das, Ankur Dave, Justin Ma, Murphy McCauly, Michael J. Franklin, Scott Shenker, and Ion Stoica. Resilient distributed datasets: A fault-tolerant abstraction for in-memory cluster computing. In Proceedings of the 9th USENIX Symposium on Networked Systems Design and Implementation, 2012.
- [61] Xiao Zhang, Eric Tune, Robert Hagmann, Rohit Jnagal, Vrigo Gokhale, and John Wilkes. CPI2: CPU performance isolation for shared compute clusters. In Proceedings of the 8th ACM European Conference on Computer Systems, 2013.
- [62] Yunqi Zhang, Michael A. Laurenzano, Jason Mars, and Lingjia Tang. SMiTe: Precise QoS prediction on real-system smt processors to improve utilization in warehouse scale computers. In Proceedings of the 47th Annual IEEE/ACM International Symposium on Microarchitecture, 2014.
- [63] Yunqi Zhang, David Meisner, Jason Mars, and Lingjia Tang. Treadmill: Attributing the source of tail latency through precise load testing and statistical inference. In *Proceedings of the 43rd International Symposium* on Computer Architecture, 2016.